


3-PANEL TURNED EDGE_0.1.5_D

11" X 8-1/2" SHEET SIZE PLUS 1/2" TAB ALLOWANCE

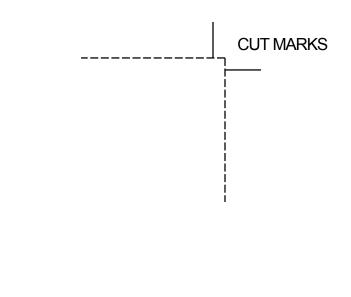
3-PANEL WIDE SPINE
11" X 8-1/2" SHEET SIZE PLUS 1/2" TAB ALLOWANCE
1 1/2" CAPACITY STRAIGHT D RING METAL
LINER MATERIAL TEMPLATE
1.5" Cap-118.5-SD-FS-L

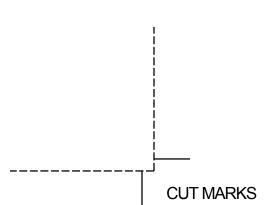
----- OUTER EDGE OF THE RING BINDER CASE
PLEASE REMOVE BEFORE THE FINAL PRINT



PLEASE EXTEND ALL BLEEDS AT LEAST 1/8" BEYOND THE OUTER EDGE OF THE RING BINDER COVER

INSIDE VIEW SHOWN --- PRINT THIS SIDE





BACK PANEL SIZE: 11-5/8" HIGH X 10-3/4" WIDE (11.625 x 10.75)