3-PANEL TURNED EDGE\_0.5\_R

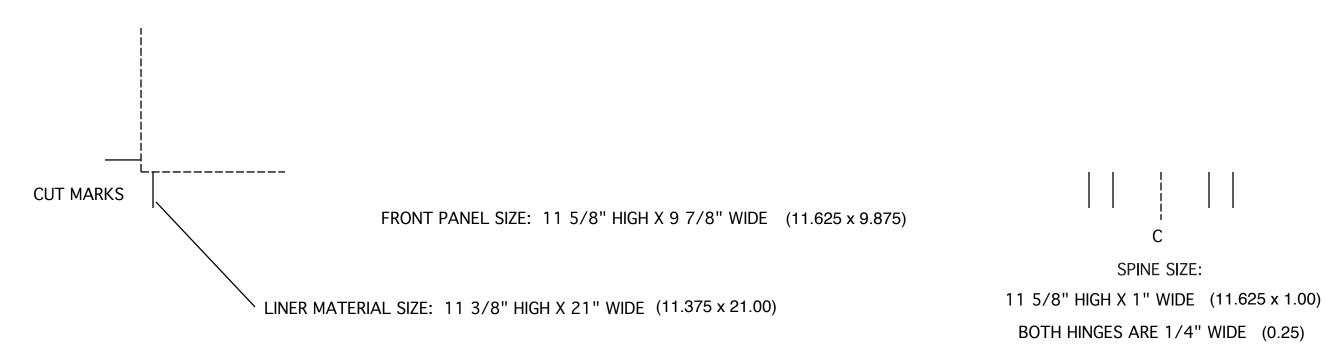
1/2" CAPACITY ROUND RING METAL

11" X 8 1/2" SHEET SIZE PLUS 1/2" TAB ALLOWANCE

3-PANEL NARROW SPINE
11" X 8 1/2" SHEET SIZE PLUS 1/2" TAB ALLOWANCE
1/2" CAPACITY ROUND RING METAL
LINER MATERIAL TEMPLATE
0.5" Cap-118.5-RR-FS-L

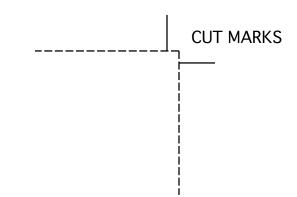
----- OUTER EDGE OF THE RING BINDER CASE
PLEASE REMOVE BEFORE THE FINAL PRINT


	PLEASE LEAVE ALL CUT MARKS ON THE FINAL PRINT	 C ¦	
CUT MARKS		İ	



PLEASE EXTEND ALL BLEEDS AT LEAST 1/8" BEYOND THE OUTER EDGE OF THE RING BINDER CASE

## INSIDE VIEW SHOWN --- PRINT THIS SIDE





BACK PANEL SIZE: 11 5/8" X HIGH X 9 7/8" WIDE (11.625 x 9.875)